





## Welcome to Early Years Foundation Stage at Ad Astra Infant School





#### Our Vision

#### 'Children First'



Our vision is to promote a love of learning in order to maximise the life chances of every child in our Trust. Through nurturing, high expectations and skilled teaching, we will have a lasting and positive impact on our local and wider community.



#### Our Values

Our Trust will promote the following two sets of values.



#### British Values

- Democracy
- Rule of Law
- Individual Liberty
- Mutual Respect
- Tolerance

#### TEACH Values

- Trust
- Excellence
- Aspiration
- Collaboration
- Honesty

#### Meet the Teachers





Mrs Haddrell





Miss Bridgman





Mrs Ford



## Meet the Teaching Assistants





Mrs Purbrick





Mrs Lewis





Mrs Leslie





Mrs Steinwaltz



Mrs Watt

## Special Educational Needs

✓ If your child needs additional support in school, then the class teacher will contact you to discuss this.

✓Your child may receive 'school support' and be put on the Special Educational Needs register.

✓ Additional targets can then be set which will be shared with you during a separate meeting. These targets will be reviewed once a term.

√Your child may then use an IEP card in their lessons, with their targets on, collecting stickers when they are successful in making progress towards their target.



Mrs Chandler (Inclusion Leader)

#### Pastoral Care

- ✓Our TEACH Trust schools are not just about academic achievements, but the safety and development of the whole child too.
- We recognise that, for all our children to achieve their full potential, we also need to take care of their emotional well-being.
- ✓ All staff in all the TEACH Trust schools work together to support the children to achieve their very best educationally, socially, physically and emotionally.





Mrs Penfold (Pastoral Care Worker)

# Next few weeks



- Getting to know their class
- Making friends
- Learning routines
- Reception Baseline Assessment
- ✓ Discover and Explore
- V'Oh no! It's a Gruffalo' topic



# General class routines



- ✓ Colour groups
- ✓ Bookbags and PE bags
- Water bottles
- √ Fruit
- ✓ Toilets
- ✓ Playtimes



# Uniform

Trousers	Grey, black or charcoal tailored trousers. School conventional material. Full length	Jeans, corduroy, leggings, Lycra, skinny trousers
Jumper/ cardigan	Green with school logo	Other jumpers, hoodies, sweatshirts etc.
Skirts/ pinafore	Grey, black or charcoal knee length skirt/dress	Fashion skirts or dresses, shorter than the knee
Socks and tights	Plain grey, black or white	Fashion tights, coloured or patterned socks/tights, bare feet
Polo shirt	Plain white or with school logo	Coloured polo shirts, shirts with motifs
Shoes	Traditional flat black shoes. Velcro, laces, buckles or slip-ons.	Trainers, boots, high heels, wedges, open toed sandals, sling backs.

# Uniform





## Uniform







#### Attendance



Being in school is vital for so many reasons:

- Achievement
- Wellbeing
- Wider development

Primary school children in KS2 who did not achieve EXS for reading, writing and maths missed on average 4 more days per school year than those whose performance exceeded the expected standard (2019).



#### Curriculum

✓ 7 areas of learning - 17 Early Learning Goals



#### <u>Prime areas</u>

- ✓ Communication & Language
- ✓ Physical Development
- ✓ Personal, Social & Emotional Development

#### Specific areas

- Mathematics
- ✓ Literacy
- ✓ Understanding the World✓ Expressive Arts and Design



#### Forest Schools



- ✓ Using tools
- ✓ Making fires
- ✓ Exploring
- ✓ Appreciating nature

The Teach Trust Forest School aims to promote the holistic development of all those involved, fostering resilient, confident, independent and creative learners. Through encouraging children to make a deep connection with nature and appropriately assess risk, we will inspire children to respect nature and foster an ethos of environmental stewardship.

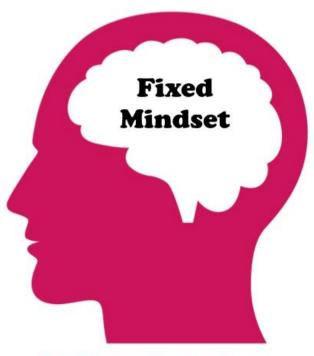


### Growth Mindset

#### What Kind of Mindset Do You Have?



I can learn anything I want to.
When I'm frustrated, I persevere.
I want to challenge myself.
When I fail, I learn.
Tell me I try hard.
If you succeed, I'm inspired.
My effort and attitude determine everything.



I'm either good at it, or I'm not.
When I'm frustrated, I give up.
I don't like to be challenged.
When I fail, I'm no good.
Tell me I'm smart.
If you succeed, I feel threatened.
My abilities determine everything.

Created by: Reid Wilson @wayfaringpath @ 1 S Icon from: thenounproject.com

## We are Growth Minded!

"I'll keep trying." "I'm not going to give up." "Mistakes help me learn."

"This may take a little more time." "I've got this.

Now what can
I challenge

myself with?"











## Achievosaurs



In EYFS, we are keen to develop 'lifelong learners,' so developing the children's characteristics of learning are central to everything that we do. The children learn about the Achieveosaurs' and they aspire to have similar learning attributes. The Achieveosaurs' includes the following:

· 'Explorosaur' - who loves to explore everything around them

· 'Askaraptor' — who asks questions to find things out

• 'Tryatops' — who always tries new things, always tries their best and never gives up





## Achievosaurs





- 'Stickosaurus' who sticks at tasks and perseveres
- 'Solveosaurus Rex' who works hard to solve problems and improve things



- 'Thinkodocus' who thinks carefully about what they learn
- · 'Shareosaurus' who works well with others and shares ideas

The children love to tell us which Achieveosaurs they are being!



#### Classroom Charter

- · Rights' Respecting school Gold Award (July, 2022)
- · Rewards and consequences
  - \* Shooting star, rainbow, sun and cloud
  - \* Sparkle time
  - \* Certificates
- · Gold 'Altogether Award'
- · (Anti-bullying programme)













## (TEACH) A day in EXFS



8:35 — Fiddly fingers

8:45 — Register

8:50 - Phonics (Whizzy Word Workshop)

9:20 - Discover and Explore

10:00 — Storytime

10:15 — Playtime

10:30 - Maths

11:00 - Discover and Explore

11:35 — Topic Time

12:00 — Lunchtime (earlier during the first few weeks) Reminder: We are a 'nut aware' school.

12:55 — Register

1:00 — Topic

1:20 - Discover and Explore

2:20 — Review and story

2:25 — Handwriting

2:45 - STAR time

Discovery Religion and Worldviews

Handwriting

**PSHF** 

Assembly

Reading Workshop

Music Library


## Dressing Up in Early Years

#### Autumn term

- ✓ Christmas Jumper Day

#### Spring term

- ✓ EYFS Grand Ball- prince and princess clothing/smart clothes
- ✓ Walt Disney Wonders performance- this years theme TBC
- ✓ World Book Day favourite book character
- ✓ Pirate drama day a pirate costume or accessories
- ✓ When I grow up day (Aspirations Day)



# Extra-ordinary events

- ✓ Bikeability
- ✓ Farm visit (£TBC)
- ✓ Crazy Creatures (£1.50)✓ Space dome (£2.80)
- ✓ Voluntary contributions



#### PE

Caterpillars — Monday

Froglets - Tuesday

Ducklings - Wednesday

PE kit labelled
No earrings please





# Handwriting



The letters are taught in 4 letter families:

Long ladder letters - litujy

One armed robot letters - r b n m h k p

Curly caterpillar letters - c a d o s g q e f

Zig-zag monster letters -  $z \times w v$ 



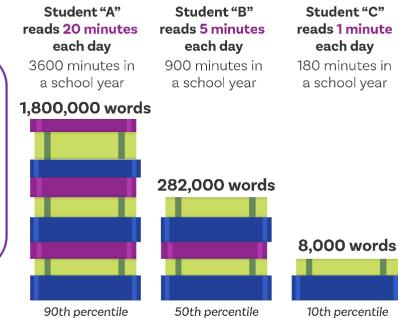
# The importance of Reading

- Reading is key to all learning
- √ The best writers are always readers' (Pie Corbett)
- ✓ School policy minimum of 3 home reads a week

CJ reading.MOV

#### Hold the book the Turn the pages Use your Sound out correct way. right to left. pointing finger. words carefully. flower Break up longer Use robot arms words - covering with Look for the graphemes to help you blend. your hand. you know.

#### Why Can't I Skip My 20 Minutes of Reading Tonight?



# The importance of Reading



- ✓ Usually a more challenging text will be read in school than the one sent home
- ✓ Focus on phonics sounding out and blending
- ✓ Comprehension focus during guided reading sessions
- ✓ Celebrate reading successes
- ✓ Changing reading books
- ✓ Library books
- ✓ Language development
- ✓ We encourage reading for enjoyment



# (TEACH) Learning at Home



#### Show and tell books

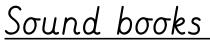


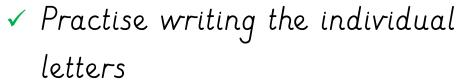
4		
Autumn Term		
Week beginning:	Colour group Show and Tell	
Monday 31st October	Orange	
Monday 7th November	Yellow	
Monday 14th November	Green	
Monday 21 <sup>nd</sup> November	Blue	
Monday 28th November	Red	
Monday 5th December	Orange	
Monday 12th December	Yellow	

- Pictures and writing
- ✓ Objects









- ✓ Write words starting with that sound
- ✓ Draw pictures
- ✓ Stickers
- ✓ Find words on the way to school that start with the sound

✓ Key word cards



# (TEACH) Learning at Home



- ✓ Topic home learning
- ✓ Weekly home challenges

✓ WOW moments — stars in coloured folder

## Things to practise at home....



- ✓ Getting changed putting jumper on the right way
- √ Doing coats up
- ✓ Putting on scarf, hat and gloves
- ✓ Using knife and fork
- Recognising and writing own name
- Counting on and back in 1s
- Counting sets of objects moving them
- ✓ Naming shapes
- Listening to stories and talking about them

#### Home and school links



We really value your support

- United with a common purpose Children First
  Become a parent helper/reading volunteer (please see letter and contact class teacher, school office or Mrs Doyle)
- Please volunteer to help on school trips if available
- Join and/or support our PTA

We want to support you too

- School run training sessions e.g. phonics and maths workshops later in the year
- -Parent's consultation evenings (twice a year)
- -School website



### Parent Teachers Association (PTA)

'Friends of Ad Astra'

## PTA Events













# Thank you for listening



